Trend Task:

Approach: Station
Focus: Resources: Resources: Ruler, graph in work book

Class Points

Year: 4 & 8

Year: 4 & 8

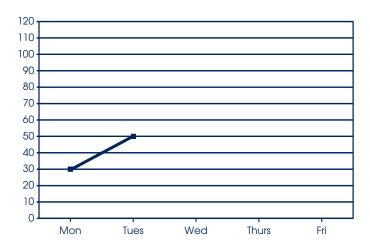
## Questions / instructions:

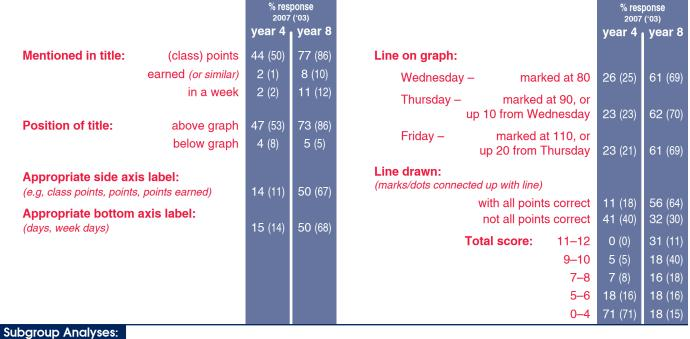
The teacher said if the class could earn more than 100 points in the week then they could have a treat. Here are the points they collected each day.

Day	Points
Monday	30
Tuesday	20
Wednesday	30
Thursday	10
Friday	20

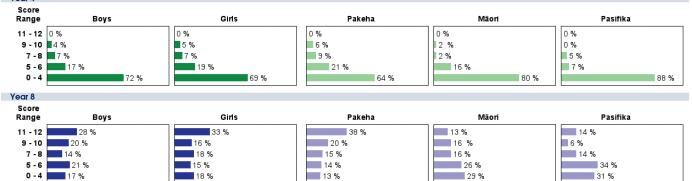
Finish the line graph and make sure graph has:

- a. a title
- b. the line drawn
- c. labels on the side and bottom axes.









## Commentary:

Year 8 students performed moderately well on this task, but year 4 students had great difficulty with it. Only about one in ten year 4 students could complete the line of the graph successfully, where slightly over half of the year 8 students were able to do so. Year 4 students performed very similarly in 2003 and 2007, but there were more very high performing year 8 students in 2007 than in 2003. At year 8 level especially, Pakeha students performed better than Māori and Pasifika students.